BUSINESS INTELLIGENCE (BI) NEWSLETTER

Information Technology Services (ITS) | CIO: Srikanth Karra | Deputy CIO: Antonio Crespo





In this Issue: Featured Article | Featured BI Report | Usage Metrics | Success Story | Tips | BI Training

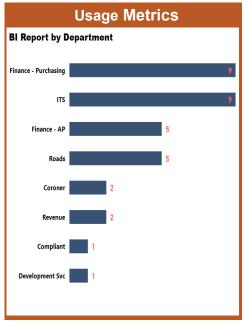
Featured Article: Power BI Mobile App

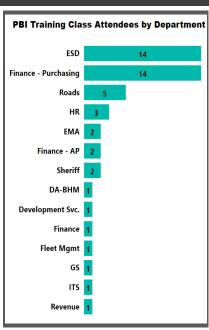
On the go? Away from your office and your desktop? You can still access your Power BI reports on your mobile device and tablet.

Power BI offers mobile apps for iOS, Android and Windows devices. With the Power BI App, you can connect to and interact with Power BI Reports from anywhere.

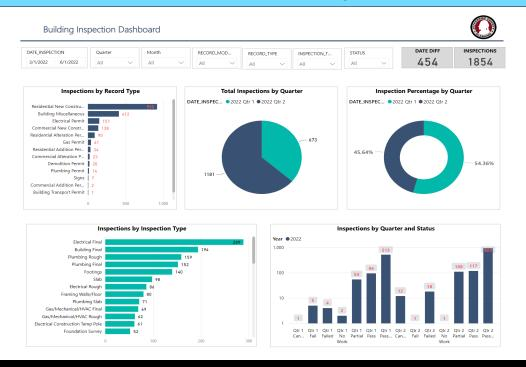
Success Story

"Power BI makes it easy for our staff to effectively generate reports that calculate metrics, graphs, and charts with a click of a button, and helps study trends in number of development permits and inspections over weeks, months, and years. Before Power BI, our team spent many hours each quarter manually compiling data into spreadsheets, while performing several levels of data manipulation to produce the quarterly KPIs metrics for the County Manager's Office. We truly appreciate the close working relationship we have established with the ITS BI Team." - Mondonna Movahed & Kathy Burleson, Development Services.





Power BI Report - Spotlight





BI Training

ITS dept. is offering hands-on Power BI (PBI) user training classes. Click here to sign up.

